

SIZE

Exhibition space required: 150–300 m²

AVAILABLE

from December 2021 on

25 EXPERIMENTS BY 46 ARCHAEOLOGISTS FROM 11 NATIONS

The exhibition presents 25 exciting and innovative experiments conducted by 46 archaeologists from across the globe that have provided revealing insights into the living environments of the ancient world.

The exhibition first introduces experimental archaeology as a research method and then presents a broad spectrum of experiments and areas of application.

Archaeology is largely concerned with periods from which neither written nor pictorial sources have survived. Traditional archaeological methods are often insufficent for understanding the way in which archaeological finds, such as tools and structures, were made and used. Only scientific experiments can answer specific questions about the technical possibilities, work processes and craftsmanship of our ancestors.

But in order to successfully carry out an experiment it is vital to have a mastery of the tools and materials. Experimental archaeologists therefore require not just historical knowledge, but also practical know-how and excellent manual skills.

The exhibition shows experiments in areas such as ceramic production, wood technology, bronze casting, glass bead making, textile handicrafts, bone working and metallurgy. Experiments help understand the processes connected to various activities, such as preparing roast pork 8,000 years ago or create comparative data, like on how people might have lived in a Viking house.

The exhibition was organised by MAMUZ in cooperation with EXARC, a global network of archaeological open-air museums and experimental archaeologists.

OVERVIEW OF THE CONTENTS ON DISPLAY:

Introduction / Franz Pieler

EXPERIMENTAL ARCHAEOLOGY

Introduction / Matilda Siebrecht / Roeland Paardekooper

THE MANY FACES OF EXPERIMENTAL ARCHAEOLOGY

1 Sue Heaser

EARLY MEDIEVAL GLASS BEADMAKING

2 Danica Staššíková-Štukovská

GLASS MELTING EXPERIMENTS IN THE ARCHEOPARK IN HANUŠOVCE NAD TOPĽOU

3 Jannie Marie Christensen

MAN AND HOUSE

4 Frances Houston

LET'S GET WEAVING!

5 Katrin Kania / Heather Hopkins Pepper

MEDDLING METALS?

6 Katrin Kania

WHAT MAKES THE YARN?

7 Thomas Rose / Yarden Pagelson / Yuval Goren

RECONSTRUCTING THE METALLURGY OF THE CHALCOLITHIC SOUTHERN LEVANT (4200–3800 BCE)

8 Lukas J. Kerbler

BLOOMERY FURNACE

9 Michael Konrad

A MATTER OF FORM?

10 Johannes Auenmüller / Georges Verly / Frederik W. Rademakers / Florian Téreygeolv

CASTING CAT HEADS

11 Nicholas Groat / Lenore Thompson

CERAMICS AND SMELTING

12 Anna Kaiser / Boris Dreyer

DANUVINA ALACRIS

13 Beate Maria Pomberger

HOW WERE GUT STRINGS PRODUCED IN PREHISTORY?

14 Wolfgang F. A. Lobisser

WOOD TECHNOLOGY OF THE EARLY NEOLITHIC PERIOD

15 Duncan Keenan-Jones

HERO'S AUTOMATA AND DIGITAL EXPERIMENTAL ARCHAEOLOGY

16 Anja Mansrud

HOOKED!

17 Magyar Történelmi Íjász Társaság, Gábor Szabó, Zengő Nyíl

BRONZE-HEADED ARROWS AGAINST THE IRON GATE

18 Grzegorz Osipowicz

BIRCH TAR PRODUCTION IN PALAEOLITHIC AND MESOLITHIC

19 Barbara Horejs / Michael Brandl / Irene Petschko / David Blattner

THE PATH TO MAKE A PIG ROAST 8000 YEARS AGO

20 Hans Reschreiter / Wulf Hein / Fiona Poppenwimmer / Rolf Palm / Frank Findeiß / Heather Leach / Christine van der Stege

BENDING AND BREAKING

21 Hans Reschreiter / Fiona Poppenwimmer / Daniel Brandner / Max Grabner / Frank Trommer

HOW MUCH COPPER AND TIN FOR SALT?

22 Franz Pieler / Karina Grömer / Michael Konrad / Michaela Fritzl

LONG TERM EXPERIMENT: MIDDLE BRONZE AGE TUMULUS

23 Michaela Fritzl

RITUAL MATTERS

24 Kirsten Mandl / Martin Grassberger

AS RED AS BLOOD

25 Fritz Ugrinovits

RED AND BLACK

DIMENSIONS

- _ table (width x height x depth)
- showcase (width x height x depth)
- _ back wall (width x height)

STORAGE OF THE PACKAGING MATERIAL

7 boxes (height 70-150 cm, floor space 85 m² - if you don't stack it + packing material

INTRO


- 2 standalone-screens exhibition intro (visible surface: 730*500; infront: 710*970, side: 435*1150 back/diagonally, back: 1150*710
- _ Inscription (Intro + Imprint 3200*900)


SCREENS IN THE EXHIBITION

- _ 4 video screens built into a wooden frame also holding an explanatory panel about the contents montage on the wall (1400*900) one video per experiment
- _ 1 standalone screen in the exhibition (85 hight, Screen 660*440) Experiment 15

TABLES WITH SHOWCASE AND BACK WALL

- **Experiment 1 + 2:** table (1800*900), back wall (1810*900), showcase 1: 900*600*200; showcase 2: 460*410*340
- **Experiment 3:** T-frame made of metal (1700*450), glasspanel enclosure (49*109*169 two sides), description (420*900 on the glass)
- Experiment 4 + 5 + 6: table (2540*600), back wall (2540*900), showcase 4: 900*600*300; showcase 5: 400*310; showcase 6: 450*450*200
- **Experiment 7:** table (1400*1000), back wall (1145*900), showcase 7: 1300*600*250
- **Experiment 8 + 9:** table (2540*900), 2 back wall (1350*900 + 1200*900), showcase 8: 800*600*400; showcase 9: 800*600*400
- **Experiment 10 + 11:** table (2000*900), back wall (2000*900), showcase 10: 800*600*400, showcase 11: 800*600*400
- **Experiment 12:** table (1000*1000), back wall (1000*900), showcase 12: 650*600*400
- Experiment 13 + 14: table (2540*1100), 2 back walls (1000*900 + 1000*900), showcase 13: 1300*600*200; showcase 14: 1050*600*300
- **Experiment 15:** Standalone-screen (see above), back wall (800*900),
- **Experiment 16:** table (1000*800), back wall (800*900), showcase 16: 500*500*200
- **Experiment 17 + 18:** table (2250*800), back wall (2250*900), showcase 17: 1000*650*550; showcase 18: 850*600*150
- Experiment 19: table (1200*800), back wall (1200*900), showcase 19: 1000*200*200
- Experiment 20 + 21: table (1500*1200), 2 back walls (600*900 + 600*900), showcase 20: 900*600*300, showcase 21: 900*600*300
- **Experiment 22 + 23 + 24:** table (3150*900), back wall (3140* 00), showcase 22: 5550*460*400, showcase 23: 400*400*420, showcase 24: 650*410*340
- **Experiment 25:** table (2500*100), back wall (2500*900), showcase 2: 1090*600*350, showcase 2: 1170*550*450





After the closing of the season please send us: number of visitors, press clippings, press kit.

It should be noted that the following must be communicated in all marketing and press materials: **An exhibition by MAMUZ in collaboration with EXARC.**

Link Logos: https://celum.noeku.at/pinaccess/showpin.do?pinCode=ylplTS2OuzIF

WE PROVIDE

Pictures of the exhibition:


https://celum.noeku.at/pinaccess/showpin.do?pinCode=DkCclalLh9RP

Video of the exhibition:

https://celum.noeku.at/pinaccess/showpin.do?pinCode=H3tdbXyfITKO

_ marketing materials / press kit:

https://celum.noeku.at/pinaccess/showpin.do?pinCode=iwxSyGRwua3I



Are you interested in the exhibition? We look forward to your message:

WMB Weinviertel Museum Betriebs GmbH MAMUZ Schloss Asparn/Zaya Schlossgasse 1 2151 Asparn/Zaya

+43 (0) 664 60499 281 renate.heger@mamuz.at

